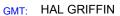


## MONTHLY MEMBERSHIP PROGRESS REPORT

District 7 L

Results as of: 4/30/2015

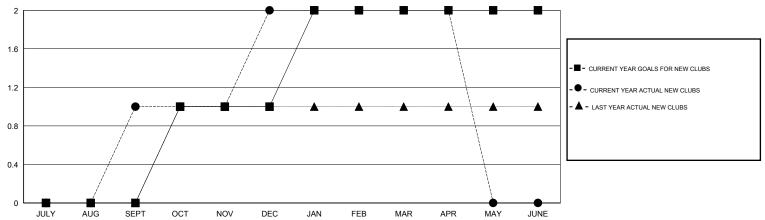


## **LOCATION ARKANSAS**

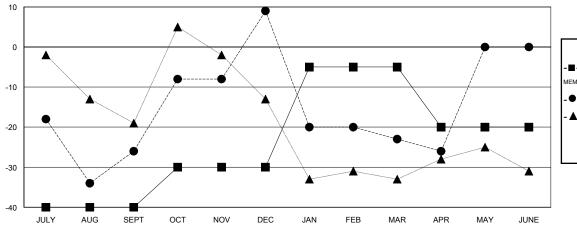
 $\mathsf{GMT}\;\mathsf{CA}\;1$ 

		Clubs					Members		
RESULTS FOR 2014-2015					RESULTS FOR 2014-2015				
QUARTER	NEW CLUB GOAL	NEW CLUBS	DROPPED CLUBS	NET GAIN/LOSS	QUARTER	NEW MEMBER GOAL	CHARTER AND NEW MEMBERS ADDED	DROPPED MEMBERS	NET GAIN/LOSS
JULY/AUG/SEPT	0	1	1 0	0	JULY/AUG/SEPT	-40 10	48 59	74 24	-26 35
OCT/NOV/DEC  JAN/FEB/MAR  APR/MAY/JUNE	1 0	0	1	-1 0	OCT/NOV/DEC  JAN/FEB/MAR  APR/MAY/JUNE	25 -15	13 16	45 19	-32 -3

## GOALS AND ACTUAL NEW CLUBS CUMULATIVE







-■-	CURRENT YEAR GOALS FOR NEW
MEMA	EDG

- CURRENT YEAR ACTUAL MEMBERS

- ▲ - LAST YEAR ACTUAL MEMBERS

DROPPED CLUBS: 2	
DROPPED MEMBERS	
DECEASED	13
CLUB CANCELLED	12
OTHER	137
TOTAL	162

25 CLUBS OF 34 ADDED 1 OR MORE NEW MEMBERS	GENDER DISTRIBUTION  MALE 532 (64.72%)  FEMALE 290 (35.28%)	
CLICK HERE FOR HEALTH ASSESSMENT DATA	FAMILY UNIT MEMBERS HEAD OF HOUSEHOLD	115 56

NON-HEAD OF HOUSEHOLD

59